

# TSR117 Silicone Coating and Electrical Insulation

# MARKETING BULLETIN



# SILANES - COATINGS ADDITIVES

TSR117 silicone resin may be considered for use as an insulation varnish and/or as a vehicle in paints to help impart heat, chemical and weather resistance properties. It may also be considered for use in the electrical industry as an insulating varnish for making flexible mica and glass mica tapes and sheets for Class H insulation of electrical devices. TSR117 silicone resin is a methylphenyl silicone solution in xylene. A film of TSR117 silicone resin is of medium hardness.

# Key Features and Typical Benefits

- Excellent thermal resistance
- Meets class H insulation requirements for electrical devices
- Low temperature cure and room temperature drying, upon addition of catalysts

Typical Physical Properties	
Property	Value
Appearance	Transparent, light yellow liquid
Specific Gravity at 25 °C	1.01
Viscosity at 25 °C, mPa•s	140
Solid Content, %	50
Diluent	Xylene

Typical properties are average data and are not to be used as or to develop specifications.

### **TSR117 Silicone Resin in Coatings**

### Mechanical Film Test Properties

TSR117 silicone resin was coated on steel sheets (SPC-1 50mm x 50mm x 1.0mm in thickness) with a film thickness of 30-40  $\mu$ m and cured at 150 °C and 250 °C for one hour. The physical properties of the films were evaluated as shown in the table below. Typical recommended cure condition is 250 °C for 1 hour to achieve maximum mechanical film properties.

Property	Cured Film at 150 °C, 1 hour	Cured Film at 250 °C, 1 hour
Film Hardness (Sward rocker test)	34	50
Erichsen Indication, mm	2	8
Drawing Test20/20 (no flaking)	20/20 (no flaking)	
Cross Cut Adhesion Test	No coating flakes	No coating flakes
Impact Test (drop weight: 300g with diameter of 0.5″, drop height: 40 cm)	Film cracked	No change
Bend Test (bent over a 3 mm in diameter mandrel)	Yes (flexible)	Yes (flexible)

Alternatively, TSR117 silicone resin can be cured at low temperatures (100-150 °C) or at room temperature. Low temperature cure is achieved by adding CR 13 curing catalyst. Typically, a mixture of 10 g of CR 13 curing catalyst and 100 g of n-butanol is added to 1 kg of varnish. The pot life of the varnish is about 1 month, at room temperature, after the addition of CR 13 curing catalyst. The recommended drying time at various low temperature cures are shown in the table below. The drying times to achieve non-tacky coatings are also included.

Drying Temperature, °C	70 °C	90 °C	110 °C	130 °C	150 °C
Drying Time, mins	150	40	15	5	< 5
Drying Time with Non-Tackiness Film, hrs	-	-	3	1	0.5

The room temperature cure of TSR117 silicone resin is achieved by adding CR 15 curing catalyst. The cure time and pot life of varnish formulations are shown in the table below.

Composition / Physical Property	Formulation 1	Formulation 2
TSR117 silicone resin	100 parts	100 parts
CR 15	2 parts	2 parts
Xylene (diluent)	-	70 parts
Curing Time at 25 °C	7 hrs	7 hrs
Pot Life at 25 °C	1-2 hrs	8-16 hrs



### TSR117 Silicone Resin in Coatings (continued)

Other effective catalysts for TSR117 silicone resin are metal soaps of Fe, Co, Mn and Zn-, which typically impart characteristics that allow painting film at 150-200 °C. The effectiveness of catalytic activity is listed below.

Strong	Fe > Mn > Zn	Weak
The typical use levels of me	tal catalysts on solid resin are	
Fe 0.01-0.05%		
Co 0.1-0.5%		
Mn 0.1-0.5%		
Zn 0.5%		

Note: For aluminum paint, the use of 0.05%-0.1% of Co or 0.01% of Fe is preferred. Zn cannot be used as a catalyst.

#### Formulating with TSR117 silicone resin

White enamel with heat resistance of 200 °C

Ingredient	Parts by Weight
TSR117 silicone resin	72.5
TiO2 R-820 (from Ishihara Sangyo Co.)	25.5
1% SF96-1000 in xylene	1.0
Manganese naphthenate (6% metal)	0.7
Ferric octoate (6% metal)	0.5

Product formulations are included as illustrative examples only. Momentive makes no representation or warranty of any kind with respect to any such formulations, including, without limitation, concerning the efficacy or safety of any product manufactured using such formulations.

### TSR117 Silicone Resin in Electrical Insulation-Coil Impregnation and Mica Bonding

TSR117 silicone resin based varnishes may be considered for use as a coil impregnating material for Class H insulation (maximum operating temperature of 180 °C). This product may also be considered for use in making flexible mica and glass mica tapes and sheets for Class H insulation of electrical devices.

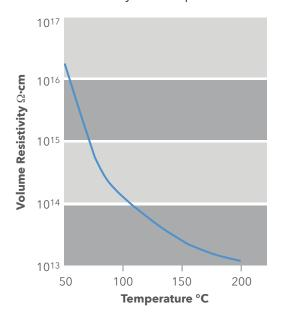
### **Typical Properties**

Test Item		TSR117 silicone resin
Appearance	Varnish	Pale yellow, clear
	Cured Film	Smooth, luster
Solid Content, %		50
Viscosity (25 °C), P (Pa•s)		1.4 (0.14)
Specific Gravity (25 °C)		1.01
Acid Value		2.5
Film Thickness	Center mm	0.031
Lower Part %	116	
Volume Resistivity (ohm-cm)	Normal	5.4 x 10 <sup>16</sup>
	After wetted	5.4 x 10 <sup>16</sup>
	High temperature (180 °C)	7.2 x 10 <sup>13</sup>
Dielectric Strength kV (per 0.1mm)	Normal	7.9
	After wetted	7.9
	High temperature (180 °C)	7.6
Bending (3 mm in diameter) 250 °C, 70 hours	No change	
Heat Resistance (glass cloth) 250 °C, 2000 hours	No change	
Thermal Weight Loss (250 °C, 72 hours), %	4.8	
Solvent Resistance (25 °C, 60 second immersion in xylene)	Passed	
Diluent	Xylene	

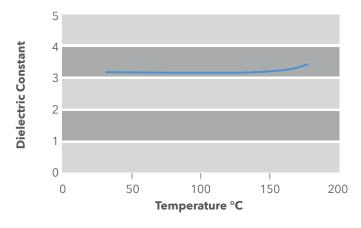


### **Electrical Properties**

*Electric Properties of TSR117 Silicone Resin* Volume Resistivity vs. Temperature

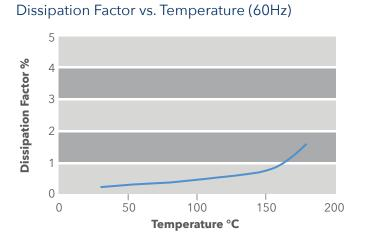


Dielectric Constant vs. Temperature (60Hz)

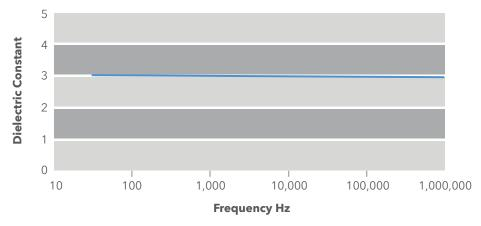




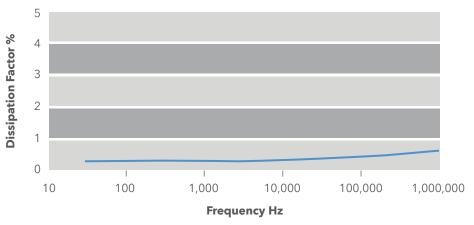
### Electrical Properties (continued)



# Dielectric Constant vs. Frequency (25°)



# Dissipation Factor vs. Frequency (25°)





#### **Sample Application Procedure for Coil Impregnation**

1) Preliminary drying:

Remove any dust, oil or other contaminants from the materials to be treated. Pre-bake for several hours between 80 and 150 °C to eliminate any water or moisture.

2) First Immersion:

Cool the material to 50 °C or below before immersing it in the varnish. Hold the material until bubbling has ceased to allow the varnish to impregnate the material. This process is usually carried out under reduced pressure conditions.

- 3) Air Drying: Remove the material and drain any excessive varnish. Keep at room temperature for several hours to allow the solvent to evaporate.
- 4) First Baking: Place the air-dried material in an oven and gradually increase the temperature. Keep the material in the oven for several hours between 80 and 120 °C until the solvent has completely evaporated.
- 5) Second Immersion:

Cool the coated material to room temperature and immerse again in the varnish. It is recommended that the second immersion must be completed within 5 minutes in order to avoid silicone film damage.

- 6) Air Drying:
- Repeat the air-drying process (3) as after the first immersion.
- 7) Final Baking:

Repeat the baking process (4) as with the first baking. Increase the temperature for the final baking as with the first baking. Gradually cool the finished material to room temperature.

### **Typical Examples of Silicone Insulation Procedures for Coil Impregnation**

Dry type transformer (3 phase, 20kVA, 6.6kV/220V) with TSR117 silicone resin

1) Preliminary Drying:	130 °C, 3 hours
2) First Immersion:	15 minutes
3) Air-Drying:	60 minutes
4) First Baking:	Room Temperature to 80 °C: for 2 hours, keep for 2 hours, 80 to 100 °C: for 1 hour, keep for 2 hours, 100 to 120 °C: for 1 hour, keep for 2 hours 120 to 150 °C: for 1 hour, keep for 3 hours
5) Second Immersion:	Less than 5 minutes.
6) Air-Drying:	60 minutes.
7) Final Baking:	Same procedure as (4) and 150 to 200 °C: 1 hour, keep for 5 hours

### **Sample Application Procedure for Mica Bonding**

TSR117 silicone resin can be applied by dipping, brushing or spraying. The recommended curing temperature is between 150-180 °C, for flexible mica tape.



### Patent Status

Nothing contained herein shall be construed to imply the nonexistence of any relevant patents or to constitute the permission, inducement or recommendation to practice any invention covered by any patent, without authority from the owner of the patent.

### Limitations

Customers must evaluate Momentive Performance Materials products and make their own determination as to fitness of use in their particular applications.

## Product Safety, Handling and Storage

Customers should review the latest Safety Data Sheet (SDS) and label for product safety information, safe handling instructions, personal protective equipment if necessary, emergency service contact information, and any special storage conditions required for safety. Momentive Performance Materials (MPM) maintains an around-the-clock emergency service for its products. SDS are available at www.momentive.com or, upon request, from any MPM representative.

For product storage and handling procedures to maintain the product quality within our stated specifications, please review Certificates of Analysis, which are available in the Order Center. Use of other materials in conjunction with MPM products (for example, primers) may require additional precautions. Please review and follow the safety information provided by the manufacturer of such other materials.



### **Customer Service Centers**

#### Worldwide

Email: commercial.services@momentive.com

#### Americas

+1 800 295 2392 +1 614 986 2495

# Europe, Middle East, Africa and India

00800 4321 1000 +40 213 044229 **Asia Pacific** 

**China** 800 820 0202 +86 21 3860 4892 All Other Countries +60 3 9206 1543

**Japan** 0120 975 400 +81 276 20 6182

### Disclaimer

FORMULATIONS ARE ILLUSTRATIVE EXAMPLES AND DO NOT REPRESENT COMMERCIALIZED PRODUCTS. They have not been subjected to extensive testing and Momentive makes no representation or warranty of any kind with regard to any such formulations, including, without limitation, concerning the performance, efficacy or safety of any product manufactured using such formulations. EACH USER BEARS FULL RESPONSIBILITY FOR (1) MAKING ITS OWN DETERMINATION AS TO THE SUITABILITY AND LEGAL COMPLIANCE OF ANY FORMULATION, MATERIALS, RECOMMENDATIONS, OR ADVICE FOR ITS OWN PARTICULAR USE, (2) IDENTIFYING AND PERFORMING ALL TESTS AND ANALYSES NECESSARY TO ASSURE THAT ITS FINISHED PRODUCTS BASED UPON EXAMPLE FORMULATIONS AND/OR INCORPORATING MENTIONED PRODUCTS, MATERIALS, OR SERVICES WILL BE SAFE AND SUITABLE FOR USE UNDER END-USE CONDITIONS, AND (3) OBTAINING ANY NECESSARY GOVERNMENT OR REGULATORY CLEARANCE, LICENSE OR REGISTRATION.

Any reference to a third party's materials is not an endorsement of those materials or an endorsement by the third party of Momentive materials. Momentive has not undertaken a comprehensive patent or other intellectual property search on the formulations. No statement contained herein concerning a possible or suggested use of any material, product, service or design is intended, or should be construed, to grant any license under any patent or other intellectual property right covering such use or design, or as a recommendation for the use of such material, product, service or design in the infringement of any patent or other intellectual property right.

BEFORE HANDLING ANY PRODUCTS MENTIONED, REVIEW THE LATEST SAFETY DATA SHEET (SDS) AND LABEL FOR PRODUCT SAFETY INFORMATION, SAFE HANDLING INSTRUCTIONS, PERSONAL PROTECTIVE EQUIPMENT IF NECESSARY, EMERGENCY SERVICE CONTACT INFORMATION, AND ANY SPECIAL STORAGE CONDITIONS REQUIRED FOR SAFETY. MOMENTIVE MAINTAINS AN AROUND-THE-CLOCK EMERGENCY SERVICE FOR ITS PRODUCTS. SDS FOR MOMENTIVE PRODUCTS ARE AVAILABLE AT WWW.MOMENTIVE.COM OR, UPON REQUEST, FROM ANY MOMENTIVE REPRESENTATIVE. USE OF OTHER MATERIALS IN CONJUNCTION WITH MOMENTIVE PRODUCTS MAY REQUIRE ADDITIONAL PRECAUTIONS. PLEASE REVIEW AND FOLLOW THE SAFETY INFORMATION PROVIDED BY THE MANUFACTURER OF SUCH OTHER MATERIALS.

THE MATERIALS, PRODUCTS AND SERVICES OF MOMENTIVE PERFORMANCE MATERIALS INC. AND ITS SUBSIDIARIES AND AFFILIATES (COLLECTIVELY "SUPPLIER"), ARE SOLD SUBJECT TO SUPPLIER'S STANDARD CONDITIONS OF SALE, WHICH ARE INCLUDED IN THE APPLICABLE DISTRIBUTOR OR OTHER SALES AGREEMENT, PRINTED ON THE BACK OF ORDER ACKNOWLEDGMENTS AND INVOICES, AND AVAILABLE UPON REQUEST. EXCEPT AS PROVIDED IN SUPPLIER'S STANDARD CONDITIONS OF SALE, SUPPLIER AND ITS REPRESENTATIVES SHALL IN NO EVENT BE RESPONSIBLE FOR ANY LOSS RESULTING FROM ANY USE OF ITS MATERIALS, PRODUCTS OR SERVICES DESCRIBED HEREIN. Nothing in this or any other document, nor any oral recommendation or advice, shall be deemed to alter, vary, supersede, or waive any provision of Supplier's standard Conditions of Sale or this Disclaimer, unless any such modification is specifically agreed to in a writing signed by Supplier.

